

Long height Single Lever Single Hole Deck Mount, 1.15 GPM Spray Valve

C8545



C8545

Chrome Plated

Features & Benefits:

- Designed to remove food waste from dishes prior to dish washing
- Heavy duty cross head tap
- Stainless steel braided inner hose protecting the hose from splitting in use
- With faucet which can be controlled independently
- You can improve your workflow with the more efficient cleanup process

Performance Data:

Pressure: 20 - 125 psi

Temperature: 40°F - 140°F

Flow Rate: 1.15 GPM @ 60 psi

Product Compliance:

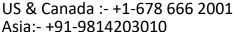
California Proposition 65

Warranty: Three Years (Limited)













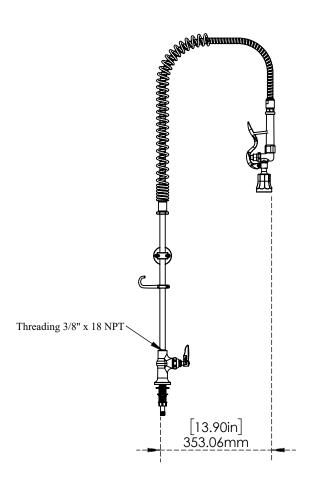


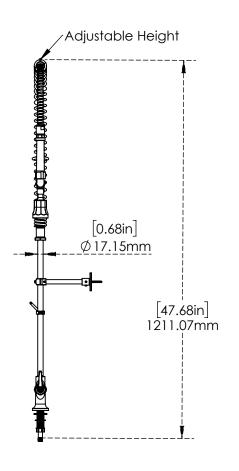


Long height Single Lever Single Hole Deck Mount, 1.15 GPM Spray Valve

C8545

Product Dimensions:





No Options Available

Copyright © 2017 Krome USA Inc. All Rights Reserved